Green River Community College
Annual Course Completions
State and Contract Funded

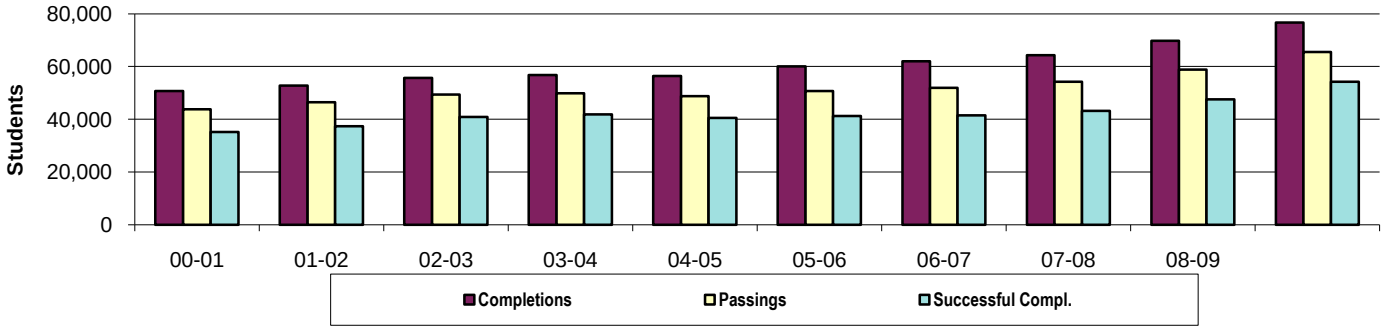

Year	00-01	01-02	02-03	03-04	04-05	05-06	06-07	07-08	08-09	09-10
Total grades	54,408	56,567	59,091	60,526	59,387	62,782	64,919	67,159	72,756	79,859
Completions	50,679	52,811	55,704	56,808	56,455	60,061	61,995	64,328	69,731	76,640
Passings	43,818	46,407	49,334	49,840	48,789	50,741	51,896	54,186	58,784	65,535
Successful Compl.	35,176	37,340	40,881	41,827	40,507	41,165	41,464	43,165	47,537	54,266
% Completions	93.1%	93.4%	94.3%	93.9%	95.1%	95.7%	95.5%	95.8%	95.8%	96.0%
% Passings	80.5%	82.0%	83.5%	82.3%	82.2%	80.8%	79.9%	80.7%	80.8%	82.1%
% Successful Compl.	64.7%	66.0%	69.2%	69.1%	68.2%	65.6%	63.9%	64.3%	65.3%	68.0%

Source: SBCTC (TRANSCRIPTS); STUCLASS/FS<>3
Completion: decimal grade between 0 and 4 (excl. W), or grade = P(passing) or NC(No credit)
Passing: decimal grade is 0.7 or higher, or grade = P
Successful Completion: decimal grade is 2.0 or higher (Academic Standard)

Last updated on September 17, 2010
GRCC • Research and Planning Office • Loan Spencer

Green River Community College
Summer Quarter - Completions
State and Contract Funded

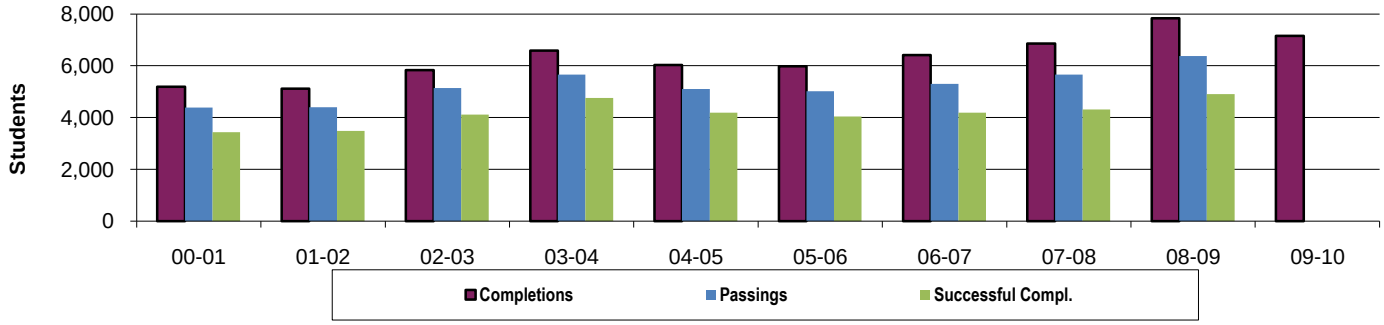

Summer	00-01	01-02	02-03	03-04	04-05	05-06	06-07	07-08	08-09	09-10
Total grades	5,502	5,409	6,119	6,926	6,364	6,261	6,726	7,190	8,233	7,515
Completions	5,183	5,111	5,829	6,584	6,025	5,980	6,407	6,858	7,839	7,154
Passings	4,384	4,399	5,142	5,653	5,103	5,011	5,304	5,654	6,371	5,946
Successful Compl.	3,436	3,481	4,108	4,760	4,182	4,033	4,192	4,312	4,909	4,780
% Completions	94.2%	94.5%	95.3%	95.1%	94.7%	95.5%	95.3%	95.4%	95.2%	95.2%
% Passings	79.7%	81.3%	84.0%	81.6%	80.2%	80.0%	78.9%	78.6%	77.4%	79.1%
% Successful Compl.	62.5%	64.4%	67.1%	68.7%	65.7%	64.4%	62.3%	60.0%	59.6%	63.6%

Source: SBCTC (TRANSCRIPTS); STUCLASS/FS<>3
Completion: decimal grade between 0 and 4 (excl. W), or grade = P(passing) or NC(No credit)
Passing: decimal grade is 0.7 or higher, or grade = P
Successful Completion: decimal grade is 2.0 or higher (Academic Standard)

Last updated on September 17, 2010
GRCC • Research and Planning Office • Loan Spencer

Green River Community College
Fall Quarter - Completions
State and Contract Funded

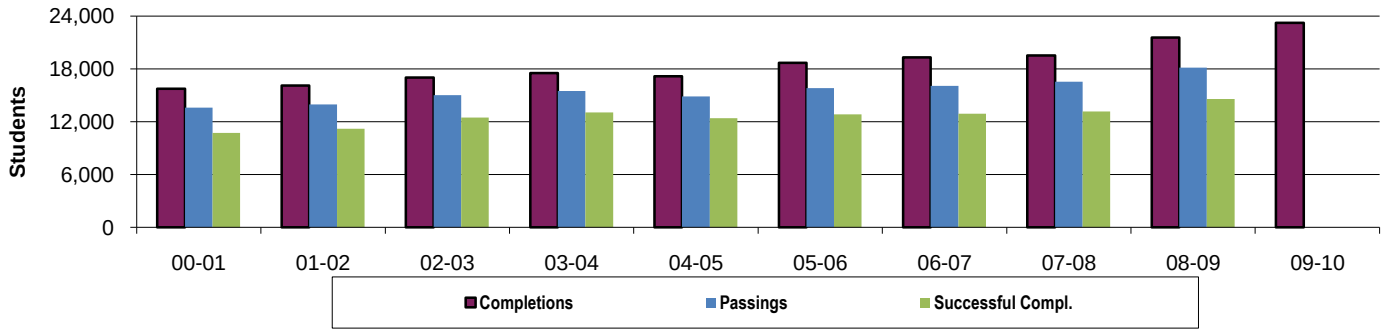

Fall	00-01	01-02	02-03	03-04	04-05	05-06	06-07	07-08	08-09	09-10
Total grades	16,971	17,206	17,944	18,634	17,957	19,543	20,250	20,304	22,346	24,101
Completions	15,761	16,119	17,019	17,525	17,179	18,698	19,318	19,526	21,551	23,230
Passings	13,587	13,959	15,013	15,473	14,880	15,803	16,084	16,553	18,129	19,886
Successful Compl.	10,729	11,211	12,458	13,070	12,402	12,828	12,925	13,168	14,580	16,550
% Completions	92.9%	93.7%	94.8%	94.0%	95.7%	95.7%	95.4%	96.2%	96.4%	96.4%
% Passings	80.1%	81.1%	83.7%	83.0%	82.9%	80.9%	79.4%	81.5%	81.1%	82.5%
% Successful Compl.	63.2%	65.2%	69.4%	70.1%	69.1%	65.6%	63.8%	64.9%	65.2%	68.7%

Source: SBCTC (TRANSCRIPTS); STUCLASS/FS<>3
Completion: decimal grade between 0 and 4 (excl. W), or grade = P(passing) or NC(No credit)
Passing: decimal grade is 0.7 or higher, or grade = P
Successful Completion: decimal grade is 2.0 or higher (Academic Standard)

Last updated on September 17, 2010
GRCC • Research and Planning Office • Loan Spencer

Green River Community College
Winter Quarter - Completions
State and Contract Funded

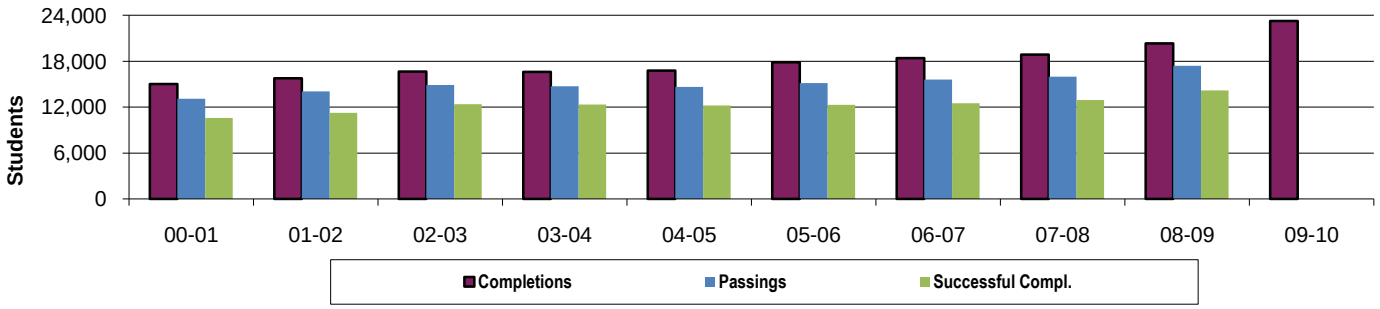

Winter	00-01	01-02	02-03	03-04	04-05	05-06	06-07	07-08	08-09	09-10
Total grades	16,137	16,936	17,690	17,703	17,676	18,686	19,291	19,660	21,173	24,223
Completions	15,018	15,782	16,635	16,617	16,787	17,866	18,419	18,842	20,330	23,266
Passings	13,095	14,053	14,887	14,716	14,645	15,138	15,594	15,991	17,390	20,106
Successful Compl.	10,602	11,275	12,365	12,344	12,217	12,294	12,494	12,947	14,195	16,736
% Completions	93.1%	93.2%	94.0%	93.9%	95.0%	95.6%	95.5%	95.8%	96.0%	96.0%
% Passings	81.1%	83.0%	84.2%	83.1%	82.9%	81.0%	80.8%	81.3%	82.1%	83.0%
% Successful Compl.	65.7%	66.6%	69.9%	69.7%	69.1%	65.8%	64.8%	65.9%	67.0%	69.1%

Source: SBCTC (TRANSCRIPTS); STUCLASS/FS<>3
Completion: decimal grade between 0 and 4 (excl. W), or grade = P(passing) or NC(No credit)
Passing: decimal grade is 0.7 or higher, or grade = P
Successful Completion: decimal grade is 2.0 or higher (Academic Standard)

Last updated on September 17, 2010
GRCC • Research and Planning Office • Loan Spencer

Green River Community College
Spring Quarter - Completions
State and Contract Funded

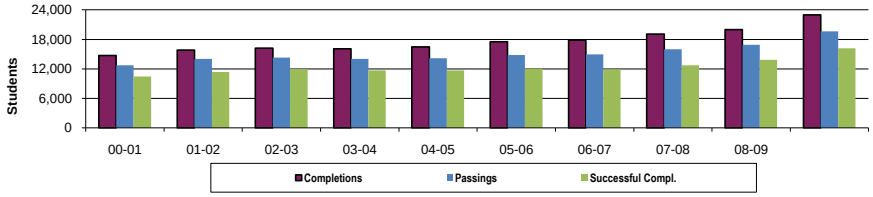

Spring	00-01	01-02	02-03	03-04	04-05	05-06	06-07	07-08	08-09	09-10
Total grades	15,798	17,016	17,338	17,263	17,390	18,292	18,652	20,005	21,004	24,020
Completions	14,717	15,799	16,221	16,082	16,464	17,517	17,851	19,102	20,011	22,990
Passings	12,752	13,996	14,292	13,998	14,161	14,789	14,914	15,988	16,894	19,597
Successful Compl.	10,409	11,373	11,950	11,653	11,706	12,010	11,853	12,738	13,853	16,200
% Completions	93.2%	92.8%	93.6%	93.2%	94.7%	95.8%	95.7%	95.5%	95.3%	95.7%
% Passings	80.7%	82.3%	82.4%	81.1%	81.4%	80.8%	80.0%	79.9%	80.4%	81.6%
% Successful Compl.	65.9%	66.8%	68.9%	67.5%	67.3%	65.7%	63.5%	63.7%	66.0%	67.4%

Source: SBCTC (TRANSCRIPTS); STUCLASS/FS<>3
Completion: decimal grade between 0 and 4 (excl. W), or grade = P(passing) or NC(No credit)
Passing: decimal grade is 0.7 or higher, or grade = P
Successful Completion: decimal grade is 2.0 or higher (Academic Standard)

Last updated on September 17, 2010
GRCC • Research and Planning Office • Loan Spencer

grades_qt	A90
1	7,515
2	24,101
3	24,223
4	24,020

completion_	A90
1	7,154
2	23,230
3	23,266
4	22,990

passing_YR	A90
1	5,946
2	19,886
3	20,106
4	19,597

success_qt	A90
1	4,780
2	16,550
3	16,736
4	16,200